

Vacation Journal

Date: My Day Was	10	9	8	7	6
Thy Day Was	5	Λ	2	2	Back to School
A Picture of My Day	9	1		L	Tomorrow!

A way for students to record their holiday, countdown back-to-school, and use a calendar.



www.NoodleNook.Net





This product is copyrighted by Ayodele Jones @ 2016.

It is designed for single classroom use only.

Please feel free to direct those who would like a copy to my TPT store.

The graphics contained in this item are copyrighted and property of the artist.

What You Can Do	What You Can't Do		
Print and use in your own classroom.	Copy, email it, or share it with others without permission.		
Send home a copy with your own students' parents for home use.	Post it electronically on a website, wiki, or blog without my permission, even with a link back to the original.		
Refer friends to my blog, TPT, or TES store where you downloaded it so they can download their own copy	Claim this product or anything it contains as your own work.		
Post a link back to the original download site on a wiki or blog	Use any pictures or clip art from this product without permission outside of your own classroom.		

Don't forget to leave feedback on this product on TPT or on the blog!











This Belongs to:

Directions:

Mark an 'X' every day on the calendar.
 Fill in ONE page of the journal per day.
 'X' out each day of the countdown so you know how many days you have left!

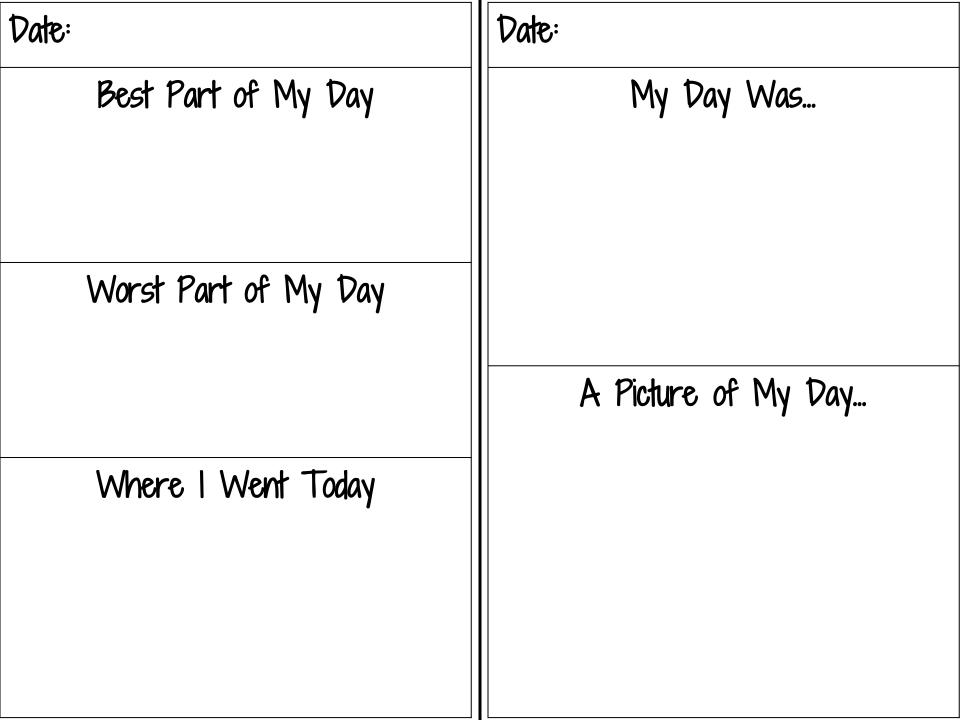
www.Nood


www.NoodleNook.Net


Vacation


Journal


Calendar











Back to School Countdown:

20	19	18	17	16
15	14	13	12	
10	9	8	7	6
5	4	3	2	Back to School Tomorrow

To Use This...

Simply Print and Go!

Print pages 3-10... Cover: Page 3 Fill In Calendar: Page 4 Journal Pages: Pages 5-9 Countdown Page: Page 10

If you print pages 3–10, it will cover a 10 day vacation. If you need additional days for a longer vacation, just print more pages! Students will follow the directions- there is an additional directions page (print page 12) for students to complete the calendar with more details.

This Belongs to:

Directions:

- I. Write what you did each day on the calendar.
- Fill in ONE page of the journal per day.
 'X' out each day of the countdown so you know how many days you have left!



www.NoodleNook.Net

Vacation

Journal

Adapted Activities from Noodle Nook

Like using this with your students? Having Success? Make sure you visit <u>www.NoodleNook.Net</u> where you can get FREEBIES, helpful tips, and useful tricks- all to help you work smarter, not harder.



This resource was created by Ayodele Jones @ 2016. All rights reserved by author. The materials in this unit were distributed and intended for single use only. The purchaser may reproduce copies for students in your classroom for classroom use only. You may not share with other teachers in your building, district, or otherwise. Redistributing, editing, selling, or posting this item (or any part thereof) on the internet is strictly prohibited. Violations are subject to penalties of the Digital Millennium Copyright Act. Additional licenses can be purchased for multi-use at a discount. Please contact the author at <u>ajones@</u>NoodleNook.Net.



www.NoodleNook.Net